

Volume 17, Issue 1

February 2023

Newsletter

# Welcome to the Annual Family Survey issue of the IDEA Data & Research Newsletter

An annual survey of families is a requirement of the Individuals with Disabilities Education Act (20 U.S.C. 1416(a)(3)(A)) as part of the Special Education Annual Performance Report (APR). This required measure is known as Indicator 8: Family Involvement.

The measurement of Indicator 8: Family Involvement is: **Percent of parents with a child** receiving special education services who report that schools facilitated parent involvement as a means of improving services and results for children with disabilities.

To meet this reporting requirement the Division of Elementary and Secondary Education's Office of Special Education (DESE-OSE) in conjunction with the IDEA Data & Research Office at the University of Arkansas at Little Rock (UALR) provides local education agencies (LEAs) school age and early childhood surveys for families to complete.

The LEAs **MUST** provide parents/guardians the opportunity to participate in the family survey. It is a requirement that LEAs document the offer to participate whenever the opportunity is provided. This is a compliance area which the Monitoring and Program Effectiveness program advisors review.

In the Arkansas IEP forms LEAs **MUST** indicate if the parent/guardian was offered the opportunity to participate by marking one of the following on the IEP.

The guidance on the IEP form states: **Parent Survey: The survey is offered annually in paper format (scantron form) or online.** The district will mail the Scantron forms of the **surveys to the IDEA Data and Research Office.** (The district should use the original scan forms and not make photocopies.) If the parent completes the online survey, the IDEA Data and Research Office automatically receives the results. N/A would be selected only

Parent(s) received Parent Survey:

🔵 Yes 🔵 No 🔘 N/A

if the survey had been presented to the parent at a previous meeting that year. Indicate whether the Parent was provided the opportunity to participate.

# **Review of 2021-22 Family Survey Data**

Arkansas's 2021-22 school year family survey data revealed 91.42% of parents responding to the preschool survey and 95.98% of parents responding to the school age survey indicated the education program facilitated parent involvement as a means of improving services and results for children with disabilities. Overall, 24.53% of families responded to the surveys. This is a slight decrease from the previous response rate of 24.82%. The early childhood response rate was 32.85%, down from 33.99% and the school age response rate was 23.38% slightly below the previous rate of 23.52%. survey's submitted. An overview of the data is present below.

Group	Number of respond- ent parents who report schools facilitated parent involvement as a means of improving services and results for children with disabilities	Total num- ber of respondent parents of children with disabilities	er of ondent FFY 2020 ents of Data ren with		FFY 2021 Data	Status	Slippage	
Preschool	2,844	3,111	90.55%	90.92%	91.42%	Met tar- get	No Slippage	
School Age	15,318	15,960	96.23%	94.53%	95.98%	Met tar- get	No Slippage	

Note: FFY 2021 is Federal Fiscal Year 2021-22; FFY 2020 is Federal Fiscal Year 2020-21

## Providing Parents/Guardians the Opportunity to Participate in the Family Survey is a **Requirement!!**

As one can tell by the data on the previous page the response rate is very low considering that 98% or more of the programs submitted family survey data. Only 24.53% of the total child count (ages 3-21) are responding to the survey request.

The number of survey's being returned raises concerns about the if, how and when LEAs are offering the opportunity for families to participate. If all parents are being offered the opportunity to answer the survey for each child at annual review conference, parent teacher conferences, or other times during the year one would expect to have a much higher response rate.

Concerns include:

- LEAs are NOT offering parents the opportunity to participate each school year by Scantron survey form or online form.
- LEAs are NOT submitting the original scan forms to IDEA Data & Research for processing by the deadline.
- LEAs are NOT keying photo copies of the survey into the web-based system prior to the fiscal year rollover on July 15th. Photo copies must be enter by districts and not mailed in for entry.
- Scan forms are not submitted with accurate LEA numbers, as well as building code, resident LEA number, race/ethnicity code , or primary disability code.
- Survey's are being mailed to families without any introduction or guidance on completing the survey.

#### Family Survey – Strategies

LEAs with high response rates on the family surveys implement some or all of the following strategies for improving response rates. The most important strategy is to communicate with parents and staff.

#### **Communication is KEY:**

Communicate with parents/guardians as to why the survey is being conducted. The LEA staff should:

- inform parents about the survey, explaining how it is part of a federal data collection and the LEA is **required** to provide parents/guardians the opportunity to participate;
- Inform parents how important their answers are for the improvement of services to children with disabilities;
- review the survey format with the parents; and
- discuss any questions on the survey believed to be unclear.

#### Be proactive:

The single most important tip we can give is to actively monitor response rates within your district and take measures to address low rates. Members of the IEP meetings need to be aware of the requirement and obligation to offer and document the opportunity in the IEP.

Previous year response rates are shared with the LEAs Special Education Supervisor. Some districts discuss their Family Survey Response Rates (FSRR) in formal meetings, others distribute memorandums, and others have held competitions between schools or districts to reward those with highest FSRR's.

#### **Communicate expectations:**

It is crucial to communicate your expectations for improving response rates to the all staff involved in meetings where parents can be given the opportunity to participate in the survey.

The introduction of accountability measures will not be effective if communication with families is poor. For example, LEAs request many surveys but have very low response rates may be experiencing the results of poorly communicated expectations.

# Incorporate the family survey into annual conference:

The most logical time to offer parents the opportunity to participate is at the annual review conference. Most LEAs are utilizing this dedicated "face time" to offer the family survey. However, beyond that similarity what happens next can be very different.

While We strongly suggest that you distribute surveys face-to-face, how a LEA handles the opportunity will define your response rate. LEAs using the scan forms that do not have parents complete the form while at the conference tend to have lower response rates. The survey goes home with the parent and they rarely fill them out and mail back to the LEA or IDEA Data & Research.

The survey can also be completed online. Although the survey has a secure login, the passcode used is specific to the family survey application. **The login information can be shared with staff and families**. LEA staff can login to web page and leave it up for easy access in meetings. Or a parent who was unable to attend could complete a survey from home. Online instructions are available in English and Spanish.

#### Consider in-house data entry:

Some LEAs have internalized the data entry process by utilizing in-house staff to enter responses to Family Surveys into the online system (Link: <u>Online Family Surveys</u>). If a LEA is going to use in-house data entry they print a blank survey from the online version. The LEA can print/copy as many times as needed.

When in-house data entry is selected for family survey data submission, the LEA :

- does not need to request the scan forms;
- has a better understanding of which buildings have reported;
- knows how many have been completed;
- and can maintain a more accurate record of the process.

The opportunity to participate can occur before the meeting starts or at the end of the meeting. For example, as the annual review meeting comes to an end and staff steps out to make copies, ask the parent/guardian to take a few minutes to answer the survey questions while you make copies. The benefits of this include:

- Parent/guardian is occupied while staff is making copies and
- the LEA saves money on postage.

ALL collection methods require staff to maintain confidentiality. Survey's are answered anonymously and families should feel free to answer honestly without reprisal.

Note: Any photocopies of the survey sent to IDEA Data & Research will be sent back to the LEA for data entry. Photocopies cannot be scanned.

## **Online Family Survey**

To use the online survey go to <u>https://arksped.ade.arkansas.gov/Applications/Surveys/</u>. The page also provides instructions to be shared with families on completing the survey independently.

#### 1. Select the Family Outcomes Survey link from the active survey list

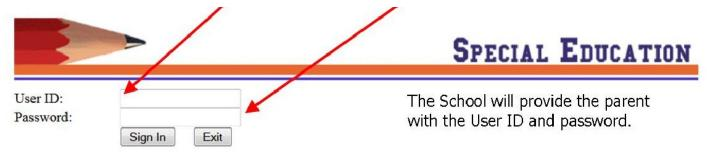
#### **Active Surveys**

Family Outcomes Survey - School Age & Early Childhood

#### **Survey Instructions**

- <u>School Age Family Outcomes Survey Online Instructions</u>
- Encuesta de Resultados Familiares en Edad Escolar Instrucciones (School Age-Spanish)
- Early Childhood Family Outcomes Survey Online Instructions
- Encuesta de Resultados Familiares de la Primera Infancia Instrucciones en linea (Early Childhood-Spanish)

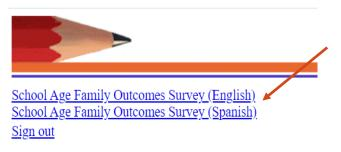
2. Sign in with the LEA 4 digit User ID and the family survey password. If a LEA does not know their password contact IDEA Data & Research at 501-916-3219.



# 3. Click on the survey needed: Early Childhood or School Age. Both are available in English and Spanish.

Depending on the LEA the screen may show school age or early childhoods, or both If you are suppose to have access to both school age and early childhood and the links are not present please contact IDEA Data & Research

The survey will open and participants are asked to answer the demographic information about the child/



student. The demographic information in the survey is slightly different for early childhood and school age. It is important for the federal report data analysis to capture the child/student's race and disability as reported in the student management system (eSchool). However, if the demographic information is not answered it will not block the data submission.



#### Early Childhood Family Outcomes Survey - Online Instructions

In accordance with IDEA, as part of The Special Education Annual Performance Report, each local education agencies (i.e. school districts) is required to survey families on how they have facilitated family involvement in their child's education. Annually, usually around annual review time, we provide parents the opportunity to participate in the survey. To meet our required family involvement data collection, under our current circumstances, we are providing families the opportunity to complete the survey online. This guide will assist you with completing the family survey on line. If you need assistance in completing the online survey please contact\_\_\_\_\_\_ at \_\_\_\_\_ or IDEA Data & Research at 501-916-3219.

Surveys are confidential. Once you complete the survey and click submit it, your answers are in the State's database and cannot be accessed by the local education agency. Please answer honestly. Your answers help guide program improvement activities.

To use the online survey go to https://arksped.ade.arkansas.gov/Applications/Surveys/

- 1) Select Family Outcomes Survey link from active survey list
- 2) Sign in with:
  - a. User ID: \_\_
  - b. Password: \_\_\_\_\_
  - c. Click on: Sign In
- 3) Click on the survey needed:
  - a. Early Childhood Family Outcomes Survey (English)
  - b. Early Childhood Family Outcomes Survey (Spanish)

The survey will open on the screen. Please enter your child's demographic information. If the information is not available, it can be left blank. Screen shotsare provided to enhance understanding of the process

- 4) Resident LEA:
  - a. Click on the arrow and select the school district in which you reside. They are listed in alphabetical order.
    Resident LEA(District)
    ARKADELPHIA SCHOOL DISTRICT (\*
- 5) Race/Ethnicity: Please select all that apply Race/Ethnicity Hispanic/Latino American Indian/Alaskan Native Asian Black Native Hawaiian/Pacific Islander White
- 6) Disability: Click arrow, choose ONLYstudents primarydisability
- For each statement, please select the best response. Your knowledge may be between the descriptions provided; if so, you would select answers 2, 4, or 6.

1. Your child is grow	ing (	and learning. How we	ll do	you understand you	r chi	ild's development?
1	2	3	4	5	6	7
We are just beginning to understand our child's development.		We have a basic understanding of our child's development, but we still have a lot to		We have a pretty good understanding of our child's development.		We understand our child's development very well.



8) Click "Submit" to complete your survey

learn.

- 9) If you get a popup message,
  - a. Please check the indicated question to see if your selection is marked.
  - b. Click "Submit" again

Thank you for taking the time to complete the survey.

Active Surveys Special Education Early Childhood Services Survey Family Outcomes Survey - School Age & Early Childhood



In accordance with IDEA, as part of The Special Education Annual Performance Report, each local education agencies (i.e. school district/charter school) is required to survey families on how they have facilitated family involvement in their child's education. Annually, usually around annual review time, we provide parents the opportunity to participate in the survey. To meet our required family involvement data collection, under our current circumstances, we are providing families the opportunity to complete the survey online. This guide will assist you with completing the family survey on line. If you need assistance in completing the online survey please contact\_\_\_\_\_\_ at\_\_\_\_\_\_ or IDEA Data & Research at 501-916-3219.

Surveys are confidential. Once you complete the survey and click submit it, your answers are in the State's databaseand cannot be accessed by the local education agency. Please answer honestly. Your answers help guide program improvement activities.

To complete survey go to https://arksped.ade.arkansas.gov/Applications/Surveys/

- 1) Select Family Outcomes Survey link from active survey list
- 2) Sign in by entering the:
  - a. User ID:\_\_\_\_\_ \_\_\_\_ \_\_\_\_ User ID:
  - b. Password:
  - c. Click on: Sign In
- Click on the survey needed:
  - a. School Age Family Outcomes Survey (English)
  - b. School Age Family Outcomes Survey (Spanish)

The survey will open on the screen. Please enter your child's demographic information. If the information is not available (like building code), it can be left blank. A screen shot is provided.

Password:

- Enter the 3 digit Building Code: \_\_\_\_\_\_ Building Code
- 5) Disability: Click arrow, choose ONLY students primary disability
- Race/Ethnicity: Please select all that apply

Race Ethnicity Hispanic/Latino American Indian/Alaskan Native Asian Black Native Hawaiian/Pacific Islander White


7) For each statement, please select one of the choices. If an item does not apply toyour child, please select 'Not Applicable'.For example, Question 6 applies tostudents age 16 and older; therefore, if your child is not 16 or older 'Not Applicable' would be the correct answer.

	1 Very Strongly Disagree	2 Strongly Disagree	3 Disagree	4 Agree	5 Strongly Agree	6 Very Strongly Agree	7 Not applicable
1	0	0	0	0	0	0	0

- 8) Click "Submit" to complete your survey
- 9) If you get a popup message,
  - a. please check the indicated question to see if your selection is marked
  - b. Click "Submit" again

Thank you for taking the time to complete the survey.

Active Surveys
Special Education Early Childhood Services Survey
Family Outcomes Survey - School Age & Early Childhood
Sign In Exit



## Family Surveys – Reminders

# Use all opportunities to make contact with parents:

Depending upon your district's methods, there may be multiple opportunities to provide families with the opportunity to participate in the Family Survey.

- During the annual review conference, one district distributes the survey while parents are waiting to enter the conference room.
- Others distribute the survey at the end of the conference.
- Still others distribute the survey at parent teacher conferences for parents who can not attend the scheduled annual review conference.

#### **Scan Form Reminders**

- Only use the family surveys with six racial/ ethnic categories. If your Scantron® forms do not include six racial/ethnic categories please request current forms and discard the previous forms.
- Surveys submitted to IDEA for processing must be on original Scantron® forms and must be completed in pencil.
- There are four areas which an LEA should fill out prior to giving the survey to the parent:
  - LEA Number (required no exceptions) The corresponding bubbles MUST be filled in under the LEA Number. Failure to fill in the bubbles can result in a noncompliance for timely and accurate reporting
  - Race/Ethnicity (select all that apply)
  - Disability (select only primary)
  - Building Code or Resident LEA Number

- Supervisor with more than one district could in error give one districts surveys to another. Without the LEA number on the survey the original district would get the credit not the actual district who had the survey filled out.
- If you want survey reports at the building level (school age) or by resident LEA (early childhood) please be sure to fill in that portion of the survey form and send a request to jafields@ualr.edu
- If an LEA prints the survey from the internet or photo copies a scan form, the LEA is responsible for entering the survey results into the online survey form.
- Do Not staple or hole punch forms, it hinders scanning correctly.
- Do not write names and SS#'s on forms. They are to be completely confidential.

Photo copied forms sent to the IDEA Data & Research Office will be returned to the LEA.

- Document the offering of the family survey in the IEP during the Annual Review Conference or at any other time.
- Family survey passcodes are different from MySped Resource passwords and can be shared with teachers and families. When sharing the passcode remember to provide instructions as outlined in the newsletter.

If you do not know your family survey passcode contact Nancy Rea at <u>nerea@ualr.edu</u> or (501) 916-3219.



**Requesting Scantron Survey Forms** 

## To request Scantron forms email:

Nancy Rea at <u>nerea@ualr.edu</u>.

# Please include the following in your email:

- 1. District LEA Names
- 2. District LEA Numbers
- Type of Survey being requested:
   School Age and/or Early Childhood (for EC English and/or Spanish)
- 4. Number surveys requesting
- 5. Name of the requestor
- 6. Contact Number of the requestor
- 7. Mailing Address

**IMPORTANT** NOTICE

<u>Please remember we have moved to</u> <u>another building and have a new</u> <u>phone number.</u>

IDEA Data & Research Office UA Little Rock 2801 S. University Ave Stabler Hall - Suite 406 Little Rock, AR 72204 (501) 916-3219

## TRAINING OPPORTUNITIES

- Data Entry Training for eSchool and MySped Resource is being offered virtually at this time.
- Face-to-face is available upon request in the APSCN Computer Lab.
- Face-to-face is held at:

ASPCN Computer Lab 101 East Capitol, Little Rock, AR 72201

Please refer to ASTIS for dates and times. ASTIS is located on the <u>ARKSPED Portal</u> page.

• Cycle 7 Reporting Requirements and Review Webinars will be announced via Commissioner's Memo.

Watch for Commissioner's Memo for details.

# Questions about training opportunities?



**Training contact:** 

Khala Quarles at: (501) 916-3219 kpquarles@ualr.edu

# **Important Resources**

#### IDEA Data & Research Office

UA Little Rock 2801 S. University Ave Stabler Hall - Suite 406 Little Rock, AR 72204 (501) 916-3219

#### DIS/APSCN

(501) 682-HELP (4357) Option 3 1-800-435-7989 Option 3 DIS.CallCenter@arkansas.gov (24 hour email)

#### **Special Education Home Page**

https://dese.ade.arkansas.gov/offices/specialeducation

# Important links from the Special Education home page:

The IDEA Data & Research web page is where you can find links to the

- Data Dictionaries
- User Guides (in MySped Resource under Support)
- Training Opportunities
- DATA Talk video series
- Recorded webinars, and more.

Please visit regularly as we are always adding new information.

#### **ARKSPED** Portal

A secured web portal where LEAs review and submit data to the ADE via MySped Resource. There is also a link to the **School Age and Early Childhood Family Outcomes Survey.** <u>Click here to visit the ARKSPED Portal</u>

# Just for Fun Recipe



Lemon Chicken and Zucchini Foil Packs

#### **Ingredients:**

1 lb zucchini1 Tbsp chopped thyme1 tsp grated lemon peel1 teaspoon salt2 tsp lemon pepper8 lemon slicesShredded Parmesan cheese¼ cup butter4 boneless skinless chicken breasts (6-7 oz each)

#### Instructions:

- 1) Preheat oven to 375°F. Cut 4 sheets 18″x12″ of heavy foil. Spray with cooking spray.
- Cut zucchini in half lengthwise and crosswise in 1<sup>1</sup>/<sub>2</sub>" pieces.
- 3) In small bowl, mix zucchini, thyme leaves, lemon peel and salt; toss to combine.
- Place chicken on center of each sheet of foil; season with lemon pepper. Spoon zucchini mix evenly around chicken. Top chicken with 2 lemon slices and 1 tablespoon butter.
- 5) Bring up 2 sides of foil so edges meet. Seal edges, making tight ½" folds; allow space for heat to circulate and expand. Fold other sides to seal.
- Place packs on cookie sheet. Bake at 375°F 29-33 minutes until chicken juice is clear when center of thickest part is cut.

#### Tips:

- Substitute or add yellow squash to foil packs. Be sure to adjust total amount of 1 lb. if using both vegetables.
- Zucchini and squash water out when cooked. Serve the delicious juices with the cooked chicken and vegetables.
- A side of cooked rice pilaf is a great addition to this meal.

Nutrition: 4 Servings of 340 Calories each